UC SANTA BARBARA mechanical engineering

Graduate Division: Mechanical Engineering Alumni Employment Data

Count of Students by Employer Type

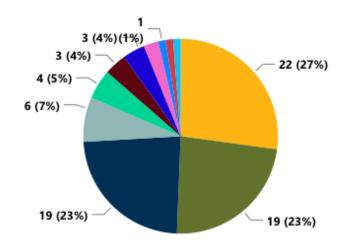
Business/Industry No Response University Univ. affiliated resear... Nati. Lab 18 (22%) - 36 (44%) 18 (22%) - 36 (44%) 21 (26%) - 1

Count of Students by Position Type

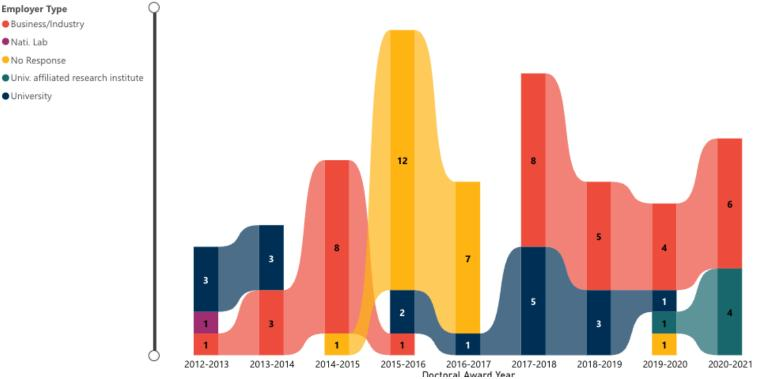
Position Type

Employer Type

- No Response
- Engineer/Manufactu...
- Postdoctoral researc...
- Research Scientist
- Professor or faculty ...
- Analyst
- Data Scientist
- Technical Staff
- Academic Administr...
- Manager/Director
- Owner/President/En...



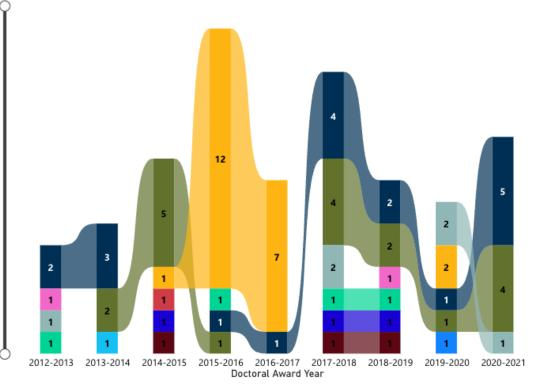




Student Count by Doctoral Award Year and Position Type

Position Type

- Academic Administrator (Higher education profes...
- Analyst
- Data Scientist
- Engineer/Manufacturer
- Manager/Director
- No Response
- Owner/President/Entrepreneur
- Postdoctoral researcher, scholar, or fellow
- Professor or faculty appointment (assistant, assoc...
- Research Scientist
- Technical Staff



Student Count by Doctoral Award Year and Employer Type